		.10	
Ref: TO-1	A ⁻	10	
	1969 Early 2		
TO1	Type: Non Lock Up	Hub: Bushing	
101	Diameter: 10"	Input Splines: 19	
	Bolt Circle: 8.875"	Mounting Ring	
	Mtg: 6 Tapped Holes	Pilot Dia: 1.257"	

		A	
Ref: TO-2	A	20	
	1970-74		
	Late 2 Speed		
TO2	Type: Non Lock Up	Hub: Ears	
	Diameter: 9"	Input Splines: 18	
	Bolt Circle: 7.375"	Mounting Ring	
	Mtg: 6 Tapped Holes Pilot Dia: 1.10		



	A	
10", 1.100" Pilot		
1968-73		
Alignment Pin in Mounting Ring		
Type: Non Lock Up	Hub: Ears	
Diameter: 10"	Input Splines: 23	
Bolt Circle: 8.75"	Mounting Ring	
Mtg: 6 Tapped Holes Pilot Dia: 1.10		
	Alignment Pin in Type: Non Lock Up Diameter: 10" Bolt Circle: 8.75"	



Ref: TO-4	10", 1.257" Pilot		
	1968-73		
	Alignment Pin in Mounting Ring		
TO4	Type: Non Lock Up	Hub: Ears	
TO4	Diameter: 10"	Input Splines: 23	
	Bolt Circle: 9"	Mounting Ring	
	Mtg: 6 Tapped Holes	Pilot Dia: 1.257"	



Ref: TO-6	10.5", 1.100" Pilot		
	1973-78		
	No Pin in Mounting Ring		
TOC	Type: Non Lock Up	Hub: Ears	
TO6	Diameter: 10.5"	Input Splines: 23	
	Bolt Circle: 9" Mounting Ri		
	Mtg: 6 Tapped Holes	Pilot Dia: 1.100"	



Ref: TO-7	10.5", 1.257" Pilot		
	1973-78		
	No Pin in Mounting Ring		
TO7	Type: Non Lock Up Hub: Ears		
T07	Diameter: 10.5"	Input Splines: 23	
	Bolt Circle: 9."	Mounting Ring	
	Mtg: 6 Tapped Holes	Pilot Dia: 1.257"	





A40, A41, A43				
Ref: TO-20	9.5", 1.100"	Pilot, 6 Pads		
	1986	0-84	Survey of the second	
	Corolla	a, Isuzu		
TO20	Type: Non Lock Up	Hub: Slotted	100000	
1020	Diameter: 9.5"	Input Splines: 26		
	Bolt Circle: 7.875"	Cupped Pilot		
	Mounting: 6 Pads	Pilot Dia: 1.100"		

Ref: TO-9	10.5", 1.100" Pilo	t, 6 Tapped Holes		
	1973-80			
	Corolla			
ТО9	Type: Non Lock Up	Hub: Slotted		
	Diameter: 10. 5"	Input Splines: 26		
	Bolt Circle: 9"	Mounting Ring		
	Mtg: 6 Tapped Holes	Pilot Dia: 1.100"		



Ref: TO-10	10.5", 1.100"	Pilot, 6 Pads	
	1978-84		
	Pickups, Isuzu		
TO10	Type: Non Lock Up	Hub: Slotted	
TO10	Diameter: 10.5"	Input Splines: 26	
	Bolt Circle: 8.875"	No Mounting Ring	
	Mounting: 6 Pads	Pilot Dia: 1.100"	



Ref: TO-8	10.5", 1.257" Pilot, 6 Tapped Holes		
	1973-80		
	Corona, Celica		
TO8	Type: Non Lock Up	Hub: Slotted	
100	Diameter: 10.5"	Input Splines: 26	
	Bolt Circle: 8.875"	Mounting Ring	
	Mtg: 6 Tapped Holes	Pilot Dia: 1.257"	



Ref: TO-13	10.5", 1.257" Pilot, 6 Pads		
	1973-80		
	Celica, Corona, Pickups		
TO13	Type: Non Lock Up	Hub: Slotted	
	Diameter: 10.5"	Input Splines: 26	
	Bolt Circle: 8.875"	No Mounting Ring	
	Mounting: 6 Pads	Pilot Dia: 1.257"	





		DWEE	AWEE
			, AW55
Ref: VO-7	.750" Pilot, 4 Tappe		
	1973-84 Volv	-	
	Codes: 50		
VO7	Type: Non Lock Up	Hub: Slotted	
	Diameter: 10.5"	Input Splines: 26	
	Bolt Circle: 8.5"	Mounting Ring Pilot Dia: .750"	
	Mtg: 4 Tapped Holes	Pilot Dia: .750	
Ref: SA-2	.750" Pilot, 4 P	ads, w/ Shroud	-
	1979-82 Volvo 4	Cylinder, Saab	
	Codes: 5007	7, 5015, 5021	
VO9	Type: Non Lock Up	Hub: Slotted	V Status V
100	Diameter: 10.5"	Input Splines: 26	
	Bolt Circle: 8.5"	No Mounting Ring	
	Mounting: 4 Pads	Pilot Dia: .750"	
Ref: TO-11	.750" Pilot, 4 Tappe	d Holes, No Shroud	
	1976-81 Volv	o 4 Cylinder	NA Sur
	Codes: 50	09 (Some)	
VO10	Type: Non Lock Up	Hub: Slotted	
VO16	Diameter: 10.5"	Input Splines: 26	
	Bolt Circle: 8.5"	Mounting Ring	1 1 1
	Mtg: 4 Tapped Holes	Pilot Dia: .750"	****
Ref: TO-30	.750" Pilot, 6 Tappe	d Holes, No Shroud	
	1976-84 Volv		The state of the s
V047	Type: Non Lock Up	Hub: Slotted	1000000
VO17	Diameter: 10.5"	Input Splines: 26	100011
	Bolt Circle: 8.5"	Mounting Ring	
	Mtg: 6 Tapped Holes	Pilot Dia: .750"	
Ref: VO-8	.945" Pilot, 3 Tappe	d Holes, w/ Shroud	
	1976-84 Vo	olvo Diesel	
	Codes: 50	09 (Some)	
VO8	Type: Non Lock Up	Hub: Slotted	
VOO	Diameter: 10.5"	Input Splines: 26	
	Bolt Circle: 10"	Mounting Ring	
	Mtg: 3 Tapped Holes Pilot Dia: .945"		
Ref: VO-6	1.575" Pilot, 4 Tappe	ed Holes, w/ Shroud	
	1976-81 Volvo	2.7L 6 Cylinder	
	Codes: 5	011, 5019	
VOG	Type: Non Lock Up	Hub: Slotted	
VO6	Diameter: 10.5"	Input Splines: 26	
	Bolt Circle: 10.25"	Mounting Ring	
	Mtg: 4 Tapped Holes	Pilot Dia: 1 575"	

Pilot Dia: 1.575"

Mtg: 4 Tapped Holes

A40D Series - Dodge (A44D, AW372)				
Ref: TO-25	10.	.5"		
	1986-Up Dakot 2.0L,	a, Ram, Raider 2.6L		
TO25	Type: Non Lock Up	Hub: Slotted	10000	
1025	Diameter: 10.5"	Input Splines: 26	110000	The same of the sa
	Bolt Circle: 8.5"	Mounting Ring		
	Mtg: 6 Tapped Holes	Pilot Dia: .750"		4 9 10

Ref: TO-35	11.5"		
	1986-Up Dakota, Ram, Raider		
	3.0L		
TO26	Type: Lock Up	Hub: Slotted	
1020	Diameter: 11.5"	Input Splines: 26	
	Bolt Circle: 8.5"	No Mounting Ring	
	Mounting: 6 Pads	Pilot Dia: .750"	



		A40D Series -	Geo (A44DE)
Ref: TO-55	3 Pads		1
	1996-Up Geo Tracker		
TO23	Type: Lock Up	Hub: Slotted	1, 1000
1023	Diameter: 9.90"	Input Splines: 26	1111
	Bolt Circle: 8.5"	Pilot: 1.35" Tall	
	Mounting: 3 Pads	Pilot Dia: .650" to .825"	



Ref: TO-172	4 Pads		
	1999-Up Geo Tracker, Suzuki Vitara		
	Codes: 40A100, 40A610		
TO39	Type: Lock Up	Hub: Slotted	
1039	Diameter: 10.3"	Input Splines: 20	
	Bolt Circle: 9"	Pilot: 1.42" Tall	
	Mounting: 4 Pads	Pilot Dia: .825"	



Ref: TO-170	6 Pads		
	1999-Up Geo Tracker, Suzuki Vitara		
	Codes: 6C, 40A570, 40A571		
TO37	Type: Lock Up	Hub: Slotted	
1037	Diameter: 10.375"	Input Splines: 20	
	Bolt Circle: 8.375"	Pilot: .870" Tall	
	Mounting: 6 Pads	Pilot Dia: .825"	







Ref: TO-23	Lock Up A44DL		
	1986-Up Isuzu Pickup, Impulse		
TO17	Type: Lock Up	Hub: Slotted	
1017	Diameter: 11.375"	Input Splines: 26	
	Bolt Circle: 9"	.375" Tall Pads	
	Mounting: 6 Pads	Pilot Dia: 1.100"	



	A40D Series -		
Ref: TO-65	6 Pads		
	1995-Up Kia Sportage		
	Type: Lock Up	Hub: Slotted	
TO65	Diameter: 10.3"	Input Splines: 20	
	Bolt Circle: 9"	Pilot: 1.20" Tall	
	Mounting: 6 Pads	Pilot Dia: .825" - 1.375"	



A40D Series - Mitsubis			
Ref: TO-25	10.5"		
	1986-Up Raider		
	2.6L		
TO25	Type: Non Lock Up	Hub: Slotted	
1025	Diameter: 10.5"	Input Splines: 26	
	Bolt Circle: 8.5"	Mounting Ring	
	Mtg: 6 Tapped Holes	Pilot Dia: .750"	



(A44D, A44DL, KM148)

Ref: TO-35	11.5" Lock Up (Low Stall)		
	86-Up Raider 3.0L, 1986 Montero, Van		
	Blue Circle, Green Dot		
TO26	Type: Lock Up	Hub: Slotted	
1020	Diameter: 11.5"	Input Splines: 26	
	Bolt Circle: 8.5"	Low Stall	
	Mounting: 6 Pads	Pilot Dia: .750"	



Ref: N/A	11.5" Clutch Omitted (Low Stall)		
	1987-Up Trucks, Vans		
TO48	Type: Clutch Omitted	Hub: Slotted	
1046	Diameter: 11.5"	Input Splines: 26	
	Bolt Circle: 8.5"	Low Stall	
	Mounting: 6 Pads	Pilot Dia: .750"	



A40D Series - Mitsubishi (A44D, A44			
Ref: TO-32X	11.5" Clutch Omitted (High Stall)		-
	1987-Up Trucks, Vans		
тоз2В	Clutch Omitted	Hub: Slotted	
10326	Diameter: 11.5"	Input Splines: 26	1
	Bolt Circle: 8.5"	High Stall	
	Mounting: 6 Pads	Pilot Dia: .750"	



Ref: TO-32	11.5" Lock Up (High Stall)		
	1987-Up Montero & 4wd		
TO47	Type: Lock Up	Hub: Slotted	
1047	Diameter: 11.5"	Input Splines: 26	
	Bolt Circle: 8.5"	High Stall	
	Mounting: 6 Pads	Pilot Dia: .750"	



		A40D Series - S
Ref: TO-55	3 Pads	
	1996-Up Suz (TO35 looks the same	
TO23	Type: Lock Up	Hub: Slotted
	Diameter: 9.90"	Input Splines: 26
	Bolt Circle: 8.5"	Pilot: 1.35" Tall
	Mounting: 3 Pads	Pilot Dia: .650" to .825"



Ref: TO-172	4 Pads		
	1999-Up Suzuki Vitara		
	Codes: 40A100, 40A610		
TO39	Type: Lock Up	Hub: Slotted	
1039	Diameter: 10.3"	Input Splines: 20	
	Bolt Circle: 9"	Pilot: 1.42" Tall	
	Mounting: 4 Pads	Pilot Dia: .825"	



Ref: TO-170	6 Pads	
	1999-Up Suzuki Vitara	
	Codes: 6C, 40A570, 40A571	
ТО37	Type: Lock Up	Hub: Slotted
1037	Diameter: 10.375"	Input Splines: 20
	Bolt Circle: 8.375"	Pilot: .870" Tall
	Mounting: 6 Pads	Pilot Dia: .825"





A40D Series - Toyota (Non Lock Up)				
Ref: N/A	10.375", No	on Lock Up		(10)
	1990	0-Up	Will Belle	Car No.
Codes: 005Z		s: 005Z	E COUNTY	
TO52	Type: Non Lock Up	Hub: Slotted	Victoria Victoria	
1032	Diameter: 10.375"	Input Splines: 20	110001	
	Bolt Circle: 9.15"	Medium Stall		
	Mounting: 6 Pads	Pilot Dia: 1.257"		1 1 1 2 0

10.5", Non Lock Up		
1980-U	p A40D	
Corolla		
Type: Non Lock Up	Hub: Slotted	
Diameter: 10.5"	Input Splines: 26	
Bolt Circle: 9"	High Stall	
Mounting: 6 Pads	Pilot Dia: 1.100"	
	Type: Non Lock Up Diameter: 10.5" Bolt Circle: 9"	



Ref: TO-12	10.5", Non Lock Up		
	1978-86 A40D, A42D, A43D		
	2.4L Celica, Cressida, Supra, Pickups		
TO12	Type: Non Lock Up	Hub: Slotted	
1012	Diameter: 10.5"	Input Splines: 26	
	Bolt Circle: 9"	Low Stall	
	Mounting: 6 Pads	Pilot Dia: 1.257"	



Ref: TO-60	11.375", Non Lock Up	
	1996-Up A43D	
	Codes: 7P	
TO60	Type: Non Lock Up	Hub: Slotted
1000	Diameter: 11.375"	Input Splines: 26
	Bolt Circle: 9.188"	Low Stall
	Mounting: 6 Pads	Pilot Dia: 1.257"

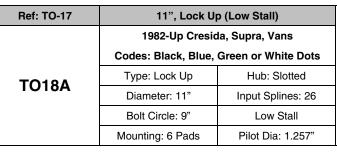




A40D Series - Toyota (Lock Up)			
Ref: TO-24	9.5", L	ock Up	
		Corolla 2DL	
TO24	Type: Lock Up	Hub: Slotted	1000000
1024	Diameter: 9.5"	Input Splines: 26	
	Bolt Circle: 7.875"	Cupped Pilot	
	Mounting: 6 Pads	Pilot Dia: 1.100"	

Ref: TO-45	10.375", Lock Up		
	1990-Up Previa Van A46DE/DF		
	Codes: 019N, 023K		
TO45	Type: Lock Up	Hub: Slotted	
	Diameter: 10.375"	Input Splines: 20	
	Bolt Circle: 9.125"	Medium Stall	
	Mounting: 6 Pads	Pilot Dia: .825" to 1.257"	









10", Non Lock Up	
1981-Up 4 Cylinder	
Codes: ODM, ODS (High Stall)	
Type: Non Lock Up	Hub: Slotted
Diameter: 10"	Input Splines: 26
Bolt Circle: 8.5"	Mounting Ring
Mtg: 4 Tapped Holes	Pilot Dia: .750"
	1981-Up 4 Codes: ODM, C Type: Non Lock Up Diameter: 10" Bolt Circle: 8.5"



Ref: VO-10	10", Non Lock Up		
	1981-Up 6 Cylinder		
	Extended Mounting Ring		
VO22	Type: Non Lock Up	Hub: Slotted	
VOZZ	Diameter: 10"	Input Splines: 26	
	Bolt Circle: 10.25"	11" Mounting Ring	
	Mtg: 4 Tapped Holes	Pilot Dia: 1.575"	



Ref: VO-12	11", Non Lock Up	
	1981-Up 6 Cylinder	
	Extended Mounting Ring	
VO23	Type: Non Lock Up	Hub: Slotted
VO23	Diameter: 11"	Input Splines: 26
	Bolt Circle: 10"	11.25" Mounting Ring
	Mtg: 4 Tapped Holes	Pilot Dia: 1.575"



A40D Series - Volvo Lock Up (AW70L, AW72L)				
Ref: VO25	11.4", l	_ock Up		
		lvo 20A050		
VO2E	Type: Lock Up	Hub: Slotted		
VO25	Diameter: 11.4"	Input Splines: 20		
	Bolt Circle: 9.6"	Pilot: 1.65" Tall		
	Mounting: 6 Pads	Pilot Dia: .825"		

Ref: TO-36LS	11.5", Lock Up		
	1987-Up 740 GL 2.3L, 745 Wagon 4 Cyl		
	Codes: OD		
VO21	Type: Lock Up	Hub: Slotted	
	Diameter: 11.5"	Input Splines: 26	
	Bolt Circle: 8.5" Low Stall		
	Mounting: 4 Pads	Pilot Dia: .750"	



Ref: TO-36	11.5", Lock Up		
	1987-Up 740 GL 2.3L, 745 Wagon 4 Cyl		
	Codes: Blue & Pink Dot		
VO20	Type: Lock Up	Hub: Slotted	
	Diameter: 11.5"	Input Splines: 26	
	Bolt Circle: 8.5" High Stal		
	Mounting: 4 Pads	Pilot Dia: .750"	



Ref: VO24	11.5", Lock Up		
	1987-Up 740 GL 2.3L, 745 Wagon 4 Cyl		
	Codes: Red, Blue or Pink Dot		
VO24	Type: Lock Up Hub: Slotte		
VO24	Diameter: 11.5"	Input Splines: 26	
	Bolt Circle: 9.75" High Stall		
	Mounting: 6 Pads	Pilot Dia: 1.375"	



		A55, A55	
Ref: TO-14	2wd, 2.160)" Tall Hub	
	1980-88 Tercel		
	2wd		
TO14	Type: Non Lock Up	Hub: Slotted	
1014	Diameter: 9"	Input Splines: 15	
	Bolt Circle: 8.875" Hub: 2.160" Ta		
	Mounting: 12 Holes	Pilot Dia: 1.100"	



Ref: TO-14A	4wd, 1.860" Tall Hub		
	1982-88 Tercel		
	4wd		
TO144	Type: Non Lock Up	Hub: Slotted	
TO14A	Diameter: 9"	Input Splines: 15	
	Bolt Circle: 8.875"	Hub: 1.860" Tall	
	Mounting: 12 Holes	Pilot Dia: 1.100"	





	A ⁻	130, A140, A240, M	IX17 Series - Diahatsu
Ref: TO-31	9.5" MX17		
	1988-92 MX17		William.
	Diah		
TO31	Type: Non Lock Up	Hub: Slotted	11000
1031	Diameter: 9.5"	Input Splines: 26	Contract !
	Bolt Circle: 7.75"	High Stall	
	Mounting: 6 Pads	Pilot Dia: .394"	



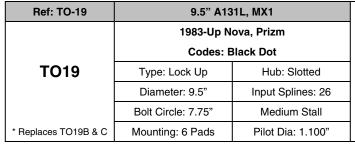


	A13	30, A140, A240, MX	17 Series - Geo, Chevy	
Ref: TO-22	9.5" ا	9.5" MX17		
	1983-Up Sprint, Firefly		Well steel	
	Codes: E			
TO29	Type: Non Lock Up	Hub: Slotted	100001	
1029	Diameter: 9.5"	Input Splines: 26	1200011	
	Bolt Circle: 7.75"	High Stall		
	Mounting: 6 Pads	Pilot Dia: 1.100"		





Ref: TO-29	9.5" MX17		
	1985-Up Metro, Sprint		
	Reduced Primary		
TO30	Type: Non Lock Up Hub: Slotte		
1030	Diameter: 9.5"	Input Splines: 26	
	Bolt Circle: 7.75"	High Stall	
	Mounting: 6 Pads	Pilot Dia: 1.100"	
		•	







Ref: N/A	9.625" A245E		
	1996-Up Prizm		
	Codes: 05, 30A, 070, 202, J08		
TO22	Type: Lock Up Hub: Slotte		
1022	Diameter: 9.625"	Input Splines: 26	
	Bolt Circle: 7.875" Low Stall		
	Mounting: 6 Pads	Pilot Dia: 1.100"	





Ref: TO-39	10.25" A131L, MX1		
	1987-Up Prizm		
TO33	Codes: 07, 7		
	Type: Lock Up Hub: Slotte		
	Diameter: 10.25"	Input Splines: 26	
	Bolt Circle: 8"	High Stall	
	Mounting: 6 Pads	Pilot Dia: 1.100"	





A130, A140, A240, MX17 Series - Isuzu						
Ref: TO-31	9.5" ا	MX17				
	1985-8	8 MX17 Izu		T T		
TO31	Type: Non Lock Up	Hub: Slotted				
1031	Diameter: 9.5"	Input Splines: 26				
	Bolt Circle: 7.75"	8 mm Threads				
	Mounting: 6 Pads	Pilot Dia: .394"				

	Boil Girolo: 7:70	o mini minoado		
	Mounting: 6 Pads	Pilot Dia: .394"		
	Į.	A130, A140, A240,	MX17 Series - Suzuki	
Ref: TO-31	9.5", .394" Pil	lot (High Stall)		
	1988-U	Jp Swift		
TO31	Type: Non Lock Up	Hub: Slotted	1000	
1031	Diameter: 9.5"	Input Splines: 26	12021	
	Bolt Circle: 7.75"	High Stall	The second second	
	Mounting: 6 Pads	Pilot Dia: .394"		
Ref: N/A	9.5", 1.100'	' (Low Stall)		
		Swift 1.0L	White State of	
	Codes: Purple Dot		E (0 10 3)	
T 0001.0	Type: Non Lock Up	Hub: Slotted		(B) 3
TO29LS	Diameter: 9.5"	Input Splines: 26		EL
	Bolt Circle: 7.75"	Reduced Primary		
	Mounting: 6 Pads	Pilot Dia: 1.100"		3 7 1
Ref: TO-22	9.5", 1.100" Pi	ilot (High Stall)		
	1988-Up	Swift 1.0L	Well Mer.	No.
	Codes: Purple D	ot (45° Rib Angle)	E (015) 3	
T000	Type: Non Lock Up	Hub: Slotted	(10000)	
TO29	Diameter: 9.5"	Input Splines: 26	Carried States	
	Bolt Circle: 7.75"	High Stall		
	Mounting: 6 Pads	Pilot Dia: 1.100"		
Ref: TO-29	9.5", 1.100" Pi	ilot (High Stall)		
		Swift 1.3L	The state of the s	20 1
	Reduced Primary			
TO 00	Type: Non Lock Up	Hub: Slotted	100000	
TO30	Diameter: 9.5"	Input Splines: 26	· · · · · · · · · · · · · · · · · · ·	
	Bolt Circle: 7.75"	High Stall		The state of the s
	Mounting: 6 Pads	Pilot Dia: 1.100"		2 2 2 2 2
	1	I.		

	Α	130, A140, A240, I	MX17 Series - Toyota	
Ref: TO-19	9.5", 1.1	00" Pilot		(ME)
	_	Corolla Black Dot		10 B
TO19	Type: Lock Up	Hub: Slotted	" " " " " " " " " " " " " " " " " " "	
	Diameter: 9.5"	Input Splines: 26	10000	
	Bolt Circle: 7.75"	Medium Stall		
* Replaces TO19B & C	Mounting: 6 Pads	Pilot Dia: 1.100"		
Ref: N/A	9.5", 1.100"	Pilot (A241H)		

Ref: N/A	9.5", 1.100" Pilot (A241H)	
	87-89 Supercharged MR2, Corolla 1.6L	
	Codes: Light Green Circle	
TO58	Type: Lock Up	Hub: Slotted
1056	Diameter: 9.5"	Input Splines: 26
	Bolt Circle: 7.75"	High Stall
	Mounting: 6 Pads	Pilot Dia: 1.100"
	wounting: 6 Pads	Pilot Dia: 1.100



10.25", 1.257"	Pilot (A140E)	
1989 Celica GTS		
Codes: White Ring, Purple Dot		
Type: Lock Up	Hub: Slotted	
Diameter: 10.25"	Input Splines: 26	
Bolt Circle: 9"	Medium Stall	
Mtg: 6 Tapped Holes	Pilot Dia: 1.257"	
	1989 Ce Codes: White R Type: Lock Up Diameter: 10.25" Bolt Circle: 9"	



Ref: TO-39	10.25", 1.100" Pilot (A131L)		
	89 Corolla, 87-Up MR2, 90-94 Tercel		
TO33	Codes: 07, 7		
	Type: Lock Up	Hub: Slotted	
1033	Diameter: 10.25"	Input Splines: 26	
	Bolt Circle: 8"	High Stall	
	Mounting: 6 Pads	Pilot Dia: 1.100"	



Ref: TO-42-8	10.25", 1.257" Pilot (A240, A241)	
	88-Up Camry V6, 91 MR2	
	8 mm Threads (Can Use	e TO42B w/ 9 mm Bolts)
TO42	Type: Lock Up	Hub: Slotted
1042	Diameter: 10.25"	Input Splines: 26
	Bolt Circle: 9"	Medium Stall
	Mounting: 6 Pads	Pilot Dia: 1.257"



Ref: TO-62	10.25", 1.257" Pilot (A240, A241)		
	90-Up Celica, 90-91 Camry 2.0L 4wd		
	Codes: 011P, 016U, 16Y, 17V ,18S		
TO53LS	Type: Lock Up	Hub: Slotted	
103313	Diameter: 10.25"	Input Splines: 26	
	Bolt Circle: 9"	Low Stall (OAH=4.32")	
	Mounting: 6 Pads	Pilot Dia: 1.257"	



Ref: N/A 10.25", 1.257" Pilot (A240, A241) 90-Up Celica, 90-91 Camry 4wd Codes: 017V (Replaced by TO53LS)	
Codes: 017V (Replaced by T053LS)	
Codes. 017 v (Heplaced by 1035E3)	1
TO53 Type: Lock Up Hub: Slotted	
Diameter: 10.25" Input Splines: 26	1
Bolt Circle: 9" Use TO53LS	-
Mounting: 6 Pads Pilot Dia: 1.257"	



Ref: TO-18	11", 1.257" Pilot (A130, A140)		
	83-Up Camry, Celica, Corolla		
	Codes: E	Black Dot	
TO18	Type: Lock Up	Hub: Slotted	
1016	Diameter: 11"	Input Splines: 26	
	Bolt Circle: 9"	Medium Stall	
	Mounting: 6 Pads	Pilot Dia: 1.257"	



		A340 - Isu
Ref: TO-38	11", w/ .375	" Tall Pads
	1987-Up	Trooper
	Codes: Pink Dot	
TO38	Type: Lock Up	Hub: Slotted
1036	Diameter: 11"	Input Splines: 26
	Bolt Circle: 9.625"	Medium Stall
	Mounting: 6 Pads	Pilot Dia: 1.100"



Ref: TO-33	11.375", w/ .5	00" Tall Pads	
	1987-Up Pickups		
	Codes: Black Dot		
TO28	Type: Lock Up	Hub: Slotted	
1020	Diameter: 11.375"	Input Splines: 26	
	Bolt Circle: 9.625"	Medium Stall	
	Mounting: 6 Pads	Pilot Dia: 1.100"	



Ref: TO-37	11.375", .	825" Pilot	
	1987-Up Jeep Cherokee 4 Cylinder		
	Codes: Green Circle, Red Dot		
J29	Type: Lock Up	Hub: Slotted	
029	Diameter: 11.375"	Input Splines: 26	
	Bolt Circle: 9.25"	High Stall	
	Mounting: 4 Pads	Pilot Dia: .825"	



Ref: TO-28	11.375", 1.810" Pilot	
	1987-Up Jeep Cherokee 6 Cylinder	
	Codes: Green Circle, Pink or White Dot	
J30	Type: Lock Up	Hub: Slotted
	Diameter: 11.375"	Input Splines: 26
	Bolt Circle: 9.25"	Low Stall
	Mounting: 4 Pads	Pilot Dia: 1.810"





A340			
Ref: TO-40	11.375", 26 Splines		
TO18C	1989-Up Lexus 2.5L		
	Codes: Green Circle, Blue Dot		
	Type: Lock Up	Hub: Slotted	
	Diameter: 11.375"	Input Splines: 26	
	Bolt Circle: 9"	1.25" Tall Pilot	
	Mounting: 6 Pads	Pilot Dia: .825" to 1.257"	



Ref: TO-44	11.5", 20 Splines	
	1989-Up Lexus LS400	
	Codes: 001X, 0L, 9L	
TO44	Type: Lock Up	Hub: Slotted
1044	Diameter: 11.5"	Input Splines: 20
	Bolt Circle: 9.5"	1.35" Tall Pilot
	Mounting: 6 Pads	Pilot Dia: .825" to 1.257"



11.85", 20 Splines	
1989-Up Lexus LX	
Codes: 50A020	
Type: Lock Up	Hub: Slotted
Diameter: 11.85"	Input Splines: 20
Bolt Circle: 10.7"	1.46" Tall Pilot
Mounting: 6 Pads	Pilot Dia: .825" to 1.257"
	1989-Up Codes: Type: Lock Up Diameter: 11.85" Bolt Circle: 10.7"



		A340 - M
Ref: TO-35	11.5" Lock Up (Low Stall)	
	1986 Montero, Van	
TO26	Codes: Blue Circle, Green Dot	
	Type: Lock Up	Hub: Slotted
	Diameter: 11.5"	Input Splines: 26
	Bolt Circle: 8.5"	Low Stall
	Mounting: 6 Pads	Pilot Dia: .750"



Ref: N/A	11.5", Clutch Omitted	
	1988-Up Trucks Codes: Green Circle, Red Dot	
TO48 (Low Stall)		
(Eow otall)	Type: Clutch Omitted	Hub: Slotted
Ref: TO-32X	Diameter: 11.5"	Input Splines: 26
TO32B	Bolt Circle: 8.5"	Low Stall in Pictures
(High Stall)	Mounting: 6 Pads	Pilot Dia: .750"



Ref: TO-32	11.5" Lock Up (High Stall)	
	1988-Up Trucks	
	Codes: Blue Circle, Blue Dot	
TO47	Type: Lock Up	Hub: Slotted
1047	Diameter: 11.5"	Input Splines: 26
	Bolt Circle: 8.5"	High Stall
	Mounting: 6 Pads	Pilot Dia: .750"



		A340 - Toyot	a (20 Spline)
Ref: TO-68	11.2" w/ .3	20" Tall Pads	
	Codes: 43	A012, 5, 431	The same of the sa
TOGO	Type: Lock Up	Hub: Slotted	
TO68	Diameter: 11.2"	Input Splines: 20	The same of the sa
	Bolt Circle: 9.6"	8mm x 1.25"	
	Mounting: 6 Pads	Pilot: .825", 1.30" Tall	
Ref: TO-70	11.85" w/ .3	40" Tall Pads	
	Codes	: 53A020	The state of the s

Ref: 10-70	11.85" W/ .340" Tall Pads	
	Codes: 53A020	
TO70	Type: Lock Up	Hub: Slotted
1070	Diameter: 11.85"	Input Splines: 20
	Bolt Circle: 9.4"	9mm x 1.25"
	Mounting: 6 Pads	Pilot: 1.257", 1.40" Tall



Ref: TO-71	11.85" w/ .340" Tall Pads	
	Codes: 53A010	
TO71	Type: Lock Up	Hub: Slotted
10/1	Diameter: 11.85"	Input Splines: 20
	Bolt Circle: 9.4"	9mm x 1.25"
	Mounting: 6 Pads	Pilot: 1.257", 1.40" Tall



Ref: TO-64	11.375" w/ .375" Tall Pads	
TO59	1993-Up T100 3.4L	
	Codes: Blue Circle, Red Dot	
	Type: Lock Up	Hub: Slotted
	Diameter: 11.375"	Input Splines: 20
	Bolt Circle: 9.125"	9 mm Threads
	Mounting: 6 Pads	Pilot Dia: 1.257"



Ref: TO-44A	11.85" w/ .390" Tall Pads	
TO44A	99-Up Tundra, Sequoia 4.7L V8	
	Codes: 50A070, 010, 5007	
	Type: Lock Up	Hub: Slotted
	Diameter: 11.85"	Input Splines: 20
	Bolt Circle: 9.4"	9mm x 1.25"
	Mounting: 6 Pads	Pilot: 1.257", 1.45" Tall



Ref: TO-66	11.85" w/ .500" Tall Pads		
	Landcruiser		
	Codes: 50A020		
TO66	Type: Lock Up	Hub: Slotted	
	Diameter: 11.85"	Input Splines: 20	
	Bolt Circle: 10.7"	10mm x 1.25"	
	Mounting: 6 Pads	Pilot: 1.257", 1.45" Tall	





		A340 - Toyot	
Ref: TO-60	11.375", Non Lock Up		
	1996-Up Pickup 3.4L		
	Codes: 7P		
TO60	Type: Non Lock Up	Hub: Slotted	
1000	Diameter: 11.375"	Input Splines: 26	
	Bolt Circle: 9.188"	Low Stall	
	Mounting: 6 Pads	Pilot Dia: 1.257"	



11.375" w/ .375" Tall Pads		
1989-Up Cressida 2.4L, Pickups 3.0L Codes: Green Circle, Blue Dot		
Type: Lock Up	Hub: Slotted	
Diameter: 11.375"	Input Splines: 26	
Bolt Circle: 9"	Low Stall	
Mounting: 6 Pads	Pilot Dia: 8.25" to 1.257"	
	1989-Up Cressida Codes: Green Type: Lock Up Diameter: 11.375" Bolt Circle: 9"	



Ref: TO-27HS	11.375" w/ .375" Tall Pads		
	1987-Up Supra, 4wd Pickups		
	Codes: Pink Circle, Blue Dot		
TO40	Type: Lock Up	Hub: Slotted	
	Diameter: 11.375"	Input Splines: 26	
	Bolt Circle: 9.125"	High Stall	
	Mounting: 6 Pads	Pilot Dia: 8.25" to 1.257"	



Ref: TO-27	11.375" w/ .340" Tall Pads		
	1989-Up Pickup, 4 Runner		
	Codes: Blue Circle, Red Dot		
ТО40В	Type: Lock Up	Hub: Slotted	
10406	Diameter: 11.375"	Input Splines: 26	
	Bolt Circle: 9.125"	Low Stall	
	Mounting: 6 Pads	Pilot Dia: 8.25" to 1.257"	



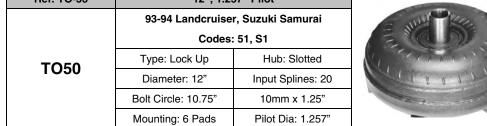
Ref: TO-26	11.375" w/ .500" Tall Pads		
	1986-Up Cressida 2.8L, Pickups 3.0L		
	Codes: Blue & Black Dots		
TO18B	Type: Lock Up	Hub: Slotted	
	Diameter: 11.375"	Input Splines: 26	
	Bolt Circle: 9"	Medium Stall	
	Mounting: 6 Pads	Pilot Dia: 1.257"	





	A340 - Volvo			
Ref: TO-58	11.375	' A341E		
	1991-Up 9	60 Wagon	The state of the s	
	Codes: Pink Ci	rcle, Green Dot		1
VO29	Type: Lock Up	Hub: Slotted		
VO29	Diameter: 11.375"	Input Splines: 20		Day.
	Bolt Circle: 9.5"	.580" Tall Pads	A STATE OF THE STA	
	Mounting: 6 Pads	Pilot Dia: .825"		1 2 2 2

	Bolt Circle: 9.5"	.580" Tall Pads	The second secon	
	Mounting: 6 Pads	Pilot Dia: .825"		411
		A440F	, A442F	
Ref: TO-34	11.5", 1.3	375" Pilot		The state of the s
	1985-91 Landcruis	er, Suzuki Samurai	THE STATE OF THE S	0 18
	Codes: \	White Dot		
TO34	Type: Lock Up	Hub: Slotted		3
1034	Diameter: 11.5"	Input Splines: 20		
	Bolt Circle: 10.625"	8mm x 1.25"		
	Mounting: 6 Pads	Pilot Dia: 1.375"		The Sayon Services
Ref: TO-46	11.5", 1.6	550" Pilot		_
	1992 Landcruiser, Suzuki Samurai		NUSTREE .	
	Codes: White Dot			
TO46	Type: Lock Up	Hub: Slotted	1000	18
1040	Diameter: 11.5"	Input Splines: 20		
	Bolt Circle: 10.625"	8mm x 1.25"		
	Mounting: 6 Pads	Pilot Dia: 1.650"		
Ref: TO-53	12", 1.2	57" Pilot		Set .
	93-94 Landcruise	r, Suzuki Samurai	E WILL STEEL	
	Codes	: 51, S1		





A540E, A			
Ref: TO-42-8	10.25" (8 mm Threads)		
	1988-Up Camry V6, 91 MR2		
TO42	Type: Lock Up	Hub: Slotted	
1042	Diameter: 10.25"	Input Splines: 26	
	Bolt Circle: 9"	8 mm Threads	
	Mounting: 6 Pads	Pilot Dia: .825" to 1.257"	



Ref: TO-62	10.25" (8 mm Threads)		
	1990-Up Celica 2.2L		
	Codes: 011P, 016Y, 16U, 18S		
TO53LS	Type: Lock Up	Hub: Slotted	
103313	Diameter: 10.25"	Input Splines: 26	
	Bolt Circle: 9"	Low Stall	
	Mounting: 6 Pads	Pilot Dia: .825" to 1.257"	



Ref: TO-42-9	10.25" (9 mm Threads)		
TO42B	94-Up Camry V6, 91-Up Lexus ES300		
	Codes: Pink Circle		
	Type: Lock Up	Hub: Slotted	
	Diameter: 10.25"	Input Splines: 26	
	Bolt Circle: 9"	9 mm Threads	
	Mounting: 6 Pads	Pilot Dia: .825" to 1.257	



Ref: TO-18-9	11.375", 9" Bolt Circle		
	1988-Up Camry V6, Lexus ES250		
	Codes: Blue Circle around Pilot		
TO51	Type: Lock Up	Hub: Slotted	
1051	Diameter: 11.375"	Input Splines: 26	
	Bolt Circle: 9"	9 mm Threads	
	Mounting: 6 Pads	Pilot Dia: .825" to 1.257"	



Ref: TO-51	11.375", 9.5" Bolt Circle	
TO55	1994-Up Camry V6 (See Also TO55A)	
	Codes: L inside of a circle	
	Type: Lock Up	Hub: Slotted
	Diameter: 11.125"	Input Splines: 26
	Bolt Circle: 9.625"	9.8" Reduced Primary
	Mounting: 6 Pads	Pilot Dia: .825" to 1.257"



		U140E,
Ref: TO-51LS	11.125" (8 mm Threads)	
TO55A	(Sometimes Mistaken for TO55, A540)	
	Codes: L inside of a circle	
	Type: Lock Up	Hub: Slotted
	Diameter: 11.125"	Input Splines: 26
	Bolt Circle: 9.625"	10.25" Primary
	Mounting: 6 Pads	Pilot Dia: .825" to 1.257"



U140F

